


#### STATE OF OKLAHOMA OFFICE OF THE STATE AUDITOR & INSPECTOR

M N G

# OKLAHOMA HORSE RACING COMMISSION STATISTICAL AUDIT REPORT OF GAMING OPERATIONS

BLUE RIBBON DOWNS RACINO, WILL ROGERS DOWNS AND REMINGTON PARK

DECEMBER 2006 AND CALENDAR YEAR 2006



JEFF A. McMahan, CFE Oklahoma State Auditor & Inspector OKLAHOMA HORSE RACING COMMISSION
STATISTICAL REPORT OF GAMING OPERATIONS
BLUE RIBBON DOWNS RACINO, WILL ROGERS DOWNS
AND REMINGTON PARK
DECEMBER 2006 AND CALENDAR YEAR 2006

Jeff A. McMahan State Auditor and Inspector

January 18, 2007

#### TO THE MEMBERS OF THE OKLAHOMA HORSE RACING COMMISSION

Transmitted herewith is the Statistical Report of Gaming Operations for Blue Ribbon Downs Racino, Will Rogers Downs and Remington Park for the month of December 2006 and Calendar Year 2006, which is the result of our monitoring and data accumulation.

We wish to take this opportunity to express our appreciation for the assistance and cooperation extended to our office during this time.

The Office of the State Auditor and Inspector is committed to serve the public interest by providing independent oversight by issuing reports that serve as a management tool to the state. Our goal is to ensure a government, which is accountable to the people of the State of Oklahoma.

Sincerely,

JEFF A. McMAHAN, CFE State Auditor and Inspector

## OKLAHOMA HORSE RACING COMMISSION STATISTICAL REPORT OF GAMING OPERATIONS BLUE RIBBON DOWNS RACINO, WILL ROGERS DOWNS AND REMINGTON PARK FOR THE MONTH OF DECEMBER 2006 AND CALENDAR YEAR 2006

#### **TABLE OF CONTENTS**

	PAGE
STATE AUDITOR AND INSPECTOR LETTER	4
STATISTICAL REPORT OF GAMING OPERATIONS	5



Jeff A. McMahan State Auditor and Inspector

#### TO THE MEMBERS OF THE OKLAHOMA HORSE RACING COMMISSION

We compiled the information presented in this report from the statistical data obtained from the gaming vendors and licensees located at Blue Ribbon Downs Racino, Will Rogers Downs and Remington Park for the month of December 2006 and Calendar Year 2006.

We were not engaged to perform an audit in accordance with generally accepted auditing standards, the objective of which would be the expression of an opinion on specified elements or accounts. Accordingly, we do not express such an opinion. This report relates only to the procedures specified above and does not extend to any financial statements of the racetracks or racinos taken as a whole.

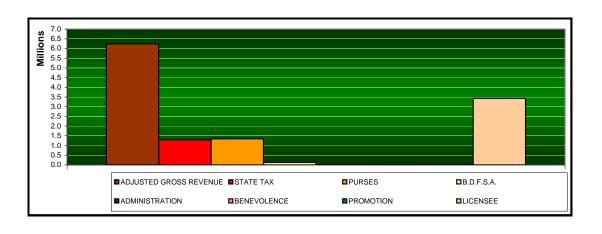
In planning and performing these procedures, we considered the internal control structure of the gaming departments; however, our procedures were substantially less in scope than the procedures we would have applied if we had been engaged to express an opinion on the internal controls. Accordingly, we do not express an opinion on their internal control structure.

Sincerely,

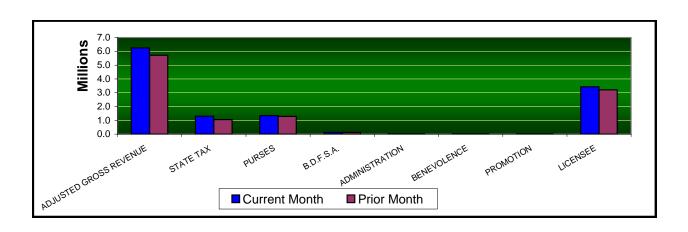
State Auditor and Inspector

January 15, 2007

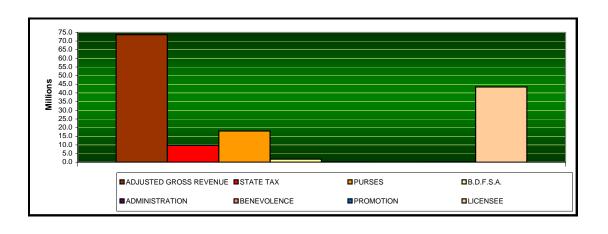
	TOTAL	BLUE RIBBON	WILL ROGERS	REMINGTON
Gaming Days This Month	<u>TOTAL</u> 93	<u>DOWNS</u> 31	<u>DOWNS</u> 31	<u><b>PARK</b></u> 31
Opening Days This Month  Opening Date	93	10/17/05	12/09/05	11/21/05
Opening Date		10/17/03	12/09/03	11/21/03
Adjusted Gross Revenue	\$6,242,876.28	<u>\$364,626.50</u>	\$1,398,285.21	\$4,479,964.57
State Tax				
Higher Education Trust Fund	155,553.88	4,375.52	16,779.42	134,398.94
Education Reform	1,140,728.44	32,087.13	123,049.10	985,592.21
Purse Fund				
<u>Purses</u>				
Thoroughbred	649,399.72	36,303.13	167,060.12	446,036.47
Quarterhorse	604,796.08	36,303.13	167,060.12	401,432.83
Paint & Appaloosa	89,795.48	8,067.36	37,124.47	44,603.65
Breeding Development Fund				
Special Account				
Thoroughbred	66,040.65	3,691.84	16,989.17	45,359.64
Quarterhorse	61,504.69	3,691.84	16,989.17	40,823.68
Paint & Appaloosa	9,131.73	820.41	3,775.37	4,535.95
<u>Administration</u>				
Thoroughbred	7,337.85	410.20	1,887.69	5,039.96
Quarterhorse	6,833.85	410.20	1,887.69	4,535.96
Paint & Appaloosa	1,014.64	91.16	419.48	504.00
<u>Benevolence</u>				
Thoroughbred	3,668.92	205.10	943.84	2,519.98
Quarterhorse	3,416.92	205.10	943.84	2,267.98
Paint & Appaloosa	507.32	45.58	209.74	252.00
<u>Promotions</u>				
Thoroughbred	7,337.85	410.20	1,887.69	5,039.96
Quarterhorse	6,833.85	410.20	1,887.69	4,535.96
Paint & Appaloosa	1,014.64	91.16	419.48	504.00
Licensee	\$3,427,959.77	\$237,007.24	\$838,971.13	\$2,351,981.40



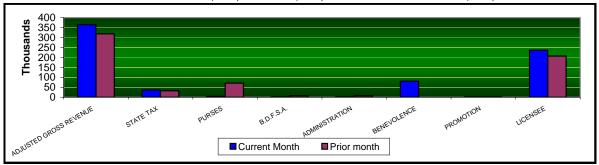
	TOTAL	PRIOR MONTH	% CHANGE	PRIOR YEAR	% CHANGE
Gaming Days	93	90	3.33%	84	10.71%
Opening Date					
Adjusted Gross Revenue	\$6,242,876.28	\$5,715,933.76	9.22%	\$5,286,444.39	18.09%
State Tax					
Higher Education Trust Fund	155,553.88	126,344.07	23.12%	63,437.33	145.21%
Education Reform	1,140,728.44	926,523.18	23.12%	465,207.11	145.21%
Purse Fund					
Purses					
Thoroughbred	649,399.72	624,427.79	4.00%	672,343.20	-3.41%
Quarterhorse	604,796.08	580,737.51	4.14%	613,938.57	-1.49%
Paint & Appaloosa	89,795.48	85,362.51	5.19%	78,026.16	15.08%
Breeding Development Fund					
Special Account					
Thoroughbred	66,040.65	63,501.13	4.00%	68,373.88	-3.41%
Quarterhorse	61,504.69	59,058.05	4.14%	62,434.43	-1.49%
Paint & Appaloosa	9,131.73	8,680.94	5.19%	7,934.86	15.08%
<u>Administration</u>					
Thoroughbred	7,337.85	7,055.67	4.00%	7,597.09	-3.41%
Quarterhorse	6,833.85	6,562.00	4.14%	6,937.15	-1.49%
Paint & Appaloosa	1,014.64	964.56	5.19%	881.65	15.08%
<u>Benevolence</u>					
Thoroughbred	3,668.92	3,527.85	4.00%	3,798.55	-3.41%
Quarterhorse	3,416.92	3,281.01	4.14%	3,468.58	-1.49%
Paint & Appaloosa	507.32	482.28	5.19%	440.83	15.08%
<u>Promotions</u>					
Thoroughbred	7,337.85	7,055.67	4.00%	7,597.09	-3.41%
Quarterhorse	6,833.85	6,562.00	4.14%	6,937.15	-1.49%
Paint & Appaloosa	1,014.64	964.56	5.19%	881.65	15.08%
Licensee	\$3,427,959.77	\$3,204,842.98	6.96%	\$3,216,209.06	6.58%



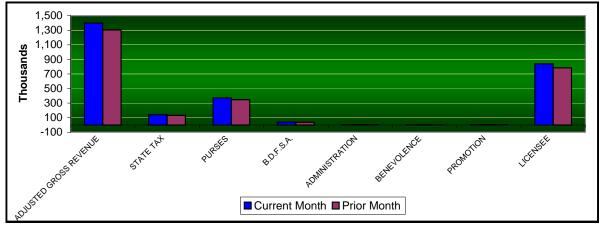
		BLUE RIBBON	WILL ROGERS	REMINGTON
	<b>TOTAL</b>	<b>DOWNS</b>	<b>DOWNS</b>	<u>PARK</u>
Gaming Days This Year	1,095	365	365	365
Opening Date		10/17/05	12/09/05	11/21/05
Adjusted Gross Revenue	\$73,674,642.23	\$4,911,266.67	\$12,844,519.22	<u>\$55,918,856.34</u>
State Tax				
Higher Education Trust Fund	1,170,635.12	58,935.20	154,134.22	957,565.70
Education Reform	8,584,657.56	432,191.47	1,130,317.69	7,022,148.40
	, ,	•	, ,	, ,
Purse Fund				
<u>Purses</u>				
Thoroughbred	8,829,998.06	488,978.00	1,335,473.92	7,005,546.14
Quarterhorse	8,129,443.45	488,978.00	1,335,473.92	6,304,991.53
Paint & Appaloosa	1,105,988.38	108,661.78	296,771.99	700,554.61
Breeding Development Fund				
Special Account				
Thoroughbred	897,965.89	49,726.57	135,810.91	712,428.41
Quarterhorse	826,723.08	49,726.57	135,810.91	641,185.60
Paint & Appaloosa	112,473.39	11,050.36	30,180.22	71,242.81
<u>Administration</u>				
Thoroughbred	99,773.93	5,525.15	15,090.08	79,158.70
Quarterhorse	91,858.05	5,525.15	15,090.08	71,242.82
Paint & Appaloosa	12,497.11	1,227.84	3,353.37	7,915.90
<u>Benevolence</u>				
Thoroughbred	49,887.03	2,762.59	7,545.07	39,579.37
Quarterhorse	45,929.08	2,762.59	7,545.07	35,621.42
Paint & Appaloosa	6,248.54	613.90	1,676.70	3,957.94
<u>Promotions</u>				
Thoroughbred	99,773.93	5,525.15	15,090.08	79,158.70
Quarterhorse	91,858.05	5,525.15	15,090.08	71,242.82
Paint & Appaloosa	12,497.11	1,227.84	3,353.37	7,915.90
Licensee	\$43,496,434.47	\$3,192,323.36	\$8,196,711.54	\$32,107,399.57



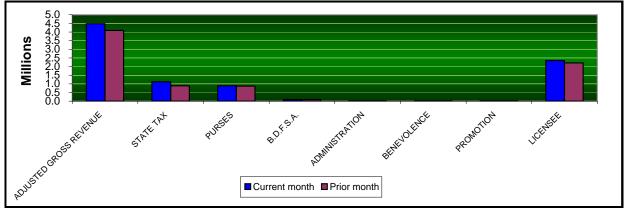
Blue Ribbon Downs	CURRENT MONTH	PRIOR MONTH	% CHANGE	DECEMBER 2005	% CHANGE
Gaming Days	31	30	3.33%	<u>2005</u> 30	3.33%
Opening Date	10/17/2005	00	0.0070	00	0.0070
opolining Date	. 0, , _ 000				
Adjusted Gross Revenue	\$364,626.50	\$318,393.39	14.52%	\$329,114.92	10.79%
State Tax					
Higher Education Trust Fund	4,375.52	3,820.72	14.52%	3,949.38	10.79%
Education Reform	32,087.13	28,018.62	14.52%	28,962.11	10.79%
Purse Fund					
<u>Purses</u>					
Thoroughbred	36,303.13	31,700.04	14.52%	32,767.50	10.79%
Quarterhorse	36,303.13	31,700.04	14.52%	32,767.50	10.79%
Paint & Appaloosa	8,067.36	7,044.46	14.52%	7,281.67	10.79%
Breeding Development Fund					
Special Account					
Thoroughbred	3,691.84	3,223.73	14.52%	3,332.29	10.79%
Quarterhorse	3,691.84	3,223.73	14.52%	3,332.29	10.79%
Paint & Appaloosa	820.41	716.39	14.52%	740.51	10.79%
<u>Administration</u>					
Thoroughbred	410.20	358.19	14.52%	370.25	10.79%
Quarterhorse	410.20	358.19	14.52%	370.25	10.79%
Paint & Appaloosa	91.16	79.60	14.52%	82.28	10.79%
<u>Benevolence</u>					
Thoroughbred	205.10	179.10	14.52%	185.13	10.79%
Quarterhorse	205.10	179.10	14.52%	185.13	10.79%
Paint & Appaloosa	45.58	39.80	14.52%	41.14	10.79%
<u>Promotions</u>					
Thoroughbred	410.20	358.19	14.52%	370.25	10.79%
Quarterhorse	410.20	358.19	14.52%	370.25	10.79%
Paint & Appaloosa	91.16	79.60	14.52%	82.28	10.79%
Licensee	\$237,007.24	\$206,955.70	14.52%	\$213,924.70	10.79%

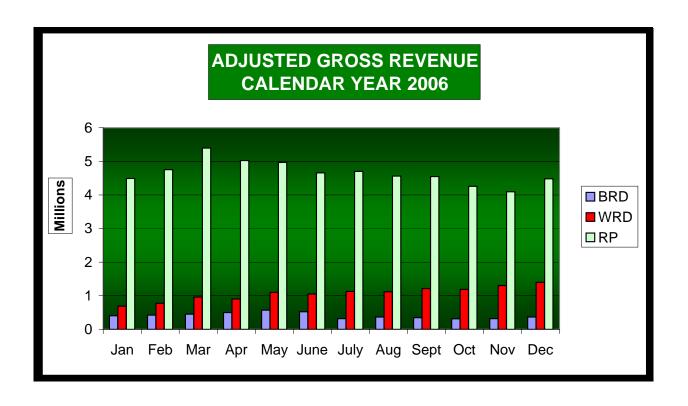


Will Rogers Downs	CURRENT MONTH	PRIOR MONTH	% CHANGE	DECEMBER 2005	% CHANGE
Gaming Days Opening Date	31 12/09/05	30	3.33%	23	34.78%
Sperming Date	12,00,00				
Adjusted Gross Revenue	\$1,398,285.21	\$1,304,247.44	7.21%	\$557,733.59	150.71%
State Tax					
Higher Education Trust Fund	16,779.42	15,650.97	7.21%	6,692.80	150.71%
Education Reform	123,049.10	114,773.77	7.21%	49,080.56	150.71%
Purse Fund					
Purses					
Thoroughbred	167,060.12	155,824.96	7.21%	55,529.35	200.85%
Quarterhorse	167,060.12	155,824.96	7.21%	55,529.35	200.85%
Paint & Appaloosa	37,124.47	34,627.77	7.21%	12,339.86	200.85%
Breeding Development Fund					
Special Account					
Thoroughbred	16,989.17	15,846.61	7.21%	5,647.05	200.85%
Quarterhorse	16,989.17	15,846.61	7.21%	5,647.05	200.85%
Paint & Appaloosa	3,775.37	3,521.47	7.21%	1,254.90	200.85%
<u>Administration</u>					
Thoroughbred	1,887.69	1,760.73	7.21%	627.45	200.85%
Quarterhorse	1,887.69	1,760.73	7.21%	627.45	200.85%
Paint & Appaloosa	419.48	391.28	7.21%	139.43	200.85%
Benevolence					
Thoroughbred	943.84	880.37	7.21%	313.73	200.85%
Quarterhorse	943.84	880.37	7.21%	313.73	200.85%
Paint & Appaloosa	209.74	195.64	7.21%	69.72	200.85%
<u>Promotions</u>					
Thoroughbred	1,887.69	1,760.73	7.21%	627.45	200.85%
Quarterhorse	1,887.69	1,760.73	7.21%	627.45	200.85%
Paint & Appaloosa	419.48	391.28	7.21%	139.43	200.85%
Licensee	\$838,971.13	\$782,548.46	7.21%	\$362,526.83	131.42%



Remington Park	CURRENT MONTH	PRIOR MONTH	% CHANGE	DECEMBER 2005	% CHANGE
Gaming Days	31	30	3.33%	31	0.00%
Opening Date	11/21/05				
		•			
Adjusted Gross Revenue	\$4,479,964.57	\$4,093,292.93	9.45%	\$4,399,595.88	1.83%
State Tax					
Higher Education Trust Fund	134,398.94	106,872.38	25.76%	52,795.15	154.57%
Education Reform	985,592.21	783,730.79	25.76%	387,164.44	154.57%
Purse Fund					
Purses					
Thoroughbred	446,036.47	436,902.79	2.09%	584,046.35	-23.63%
Quarterhorse	401,432.83	393,212.51	2.09%	525,641.72	-23.63%
Paint & Appaloosa	44,603.65	43,690.28	2.09%	58,404.64	-23.63%
Breeding Development Fund	,	,			
Special Account					
Thoroughbred	45,359.64	44,430.79	2.09%	59,394.54	-23.63%
Quarterhorse	40,823.68	39,987.71	2.09%	53,455.09	-23.63%
Paint & Appaloosa	4,535.95	4,443.08	2.09%	5,939.45	-23.63%
<u>Administration</u>					
Thoroughbred	5,039.96	4,936.75	2.09%	6,599.39	-23.63%
Quarterhorse	4,535.96	4,443.08	2.09%	5,939.45	-23.63%
Paint & Appaloosa	504.00	493.68	2.09%	659.94	-23.63%
<u>Benevolence</u>					
Thoroughbred	2,519.98	2,468.38	2.09%	3,299.70	-23.63%
Quarterhorse	2,267.98	2,221.54	2.09%	2,969.73	-23.63%
Paint & Appaloosa	252.00	246.84	2.09%	329.97	-23.63%
<u>Promotions</u>					
Thoroughbred	5,039.96	4,936.75	2.09%	6,599.39	-23.63%
Quarterhorse	4,535.96	4,443.08	2.09%	5,939.45	-23.63%
Paint & Appaloosa	504.00	493.68	2.09%	659.94	-23.63%
Licensee	\$2,351,981.40	\$2,215,338.82	6.17%	\$2,639,757.53	-10.90%







## OFFICE OF THE STATE AUDITOR & INSPECTOR 2300 NORTH LINCOLN BOULEVARD, ROOM 100 OKLAHOMA CITY, OKLAHOMA 73105-4896 405-521-3495

WWW.SAI.STATE.OK.US